



# One of a kind. Like your home.

With Andersen, create an entry door with character and handcrafted origins, built in solid fine-grain wood. Styled to suit you perfectly. One of a kind. Like your home. And like you.





# **EXPAND YOUR VIEW**

## **ENTRY DOOR STYLES**

All styles available with wood or clad exteriors and as single or double doors.

Arts & Crafts Glass Panel







Arts & Crafts (403) Shown in oak



**Straightline**Full Panel





















SIDELIGHTS & TRANSOMS

To provide seamless alignment with Straightline or Arts & Crafts style entry doors, sidelights and transoms are available.

For more information, visit andersenwindows.com/entrydoors



# **REALIZE YOUR VISION**

#### INTERIOR AND EXTERIOR WOOD SPECIES

Select from an expansive array of the finest grades of wood species to add warmth and beauty to your home's entranceway. Available on both the interior and exterior of your door.




\*Actual wood species is either Sapele or Sipo, both non-endangered species grown in Africa,
with color and characteristics similar to Central American mahaganies.
Naturally occurring variations in grain, color and texture of wood makes each window or door one of a kind.
Printing limitations prevent exact replication of finishes. Please see your Andersen supplier for actual finish samples.



## **OPTIONAL EXTERIOR COLORS**

Make a bold first impression with 50 commercial-grade, aluminum-clad exterior colors to give your door an enduring finish that never needs painting. Plus, enjoy look of rich wood on the interior.





## **ADD A VISUAL ACCENT**

Add a carefully considered detail to your home's overall look with Andersen® hardware\* or have your door prepped for hardware manufactured by others.

#### HARDWARE OPTIONS



## FSB® HARDWARE

Durable, stainless steel FSB hinged door hardware features clean lines and a sleek satin finish for a thoroughly modern look. Choose from four handle styles.

















Satin Nickel



Stone



White

Distressed bronze and oil rubbed bronze are "living" finishes that will change with time and use.

Bright brass and satin nickel finishes on patio door hardware feature a 10-year limited warranty.

Printing limitations prevent exact finish replication.
See your Andersen supplier for actual finish samples.



# **BRIGHTEN YOUR VIEW**

Glass can affect energy efficiency more than any other part of a door. Choose from these High-Performance glass options for your climate and home.

		ENERGY		LIGHT	
		U-Factor	Solar Heat Gain Coefficient	Visible Light Transmittance	UV Protection
	GLASS OPTIONS	How well a product prevents heat from escaping.	How well a product blocks heat caused by sunlight.	How much visible light comes through a product.	How well a product blocks ultraviolet rays.
SmartSun <sup>TM</sup>	Thermal Control similar to tinted glass, with visible light transmittance similar to Low-E4 glass.	• • • 0	• • • •	• • • •	• • • •
Low-E4®	Outstanding overall performance for climates where both heating and cooling costs are a concern.	• • • 0	• • • 0	• • • 0	• • • 0
Sun	Outstanding thermal control in southern climates where less solar heat gain is desired.	• • • 0	• • • •	• 0 0 0	• • • 0

Center of glass performance only. Ratings based on glass options as of March 2019. Visit andersenwindows.com/energystar for ENERGY STAR® map and NFRC total unit performance data.



Additional glass options are also available. Visit **andersenwindows.com** or see your Andersen supplier.

#### **Patterned Glass**

Patterned glass lets in light while obscuring vision and adds a unique, decorative touch to your home.

Cascade and Reed patterns can be ordered with either a vertical or horizontal orientation.






#### Art Glass

With art glass from Andersen, you can add interest, create a focal point and make your doors stand out. These finely crafted inserts are available to complement any home's architecture. For more information, visit andersenwindows.com/artglass.

Arts & Crafts (403) Shown in oak with Arts & Crafts art glass pattern.



## **GRILLE OPTIONS**

#### **Grille Patterns**

Choose from Colonial, Prairie or Specified Equal Light grille patterns.



## Configurations

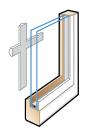
Full divided light includes grilles on the interior and exterior of the entranceway. It is available with a spacer between the glass panes for an authentic, divided light appearance. For ease of cleaning, a simple removable interior grille is also offered.

#### **Profiles & Widths**

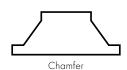
Grilles are available in four standard widths: 34", 78",  $1 \frac{1}{8}$ " and  $1 \frac{1}{2}$ ".




Full divided light creates a look of architectural authenticity.



Removable interior grille makes cleaning easy.







andersenwindows.com/entrydoors